



# Data Sheet

Customer:	
Part No:	CL-SF681UHY-01
Sample No:	
Description:	3528 SMD Yellow Color
Item No:	

Customer						
Check Inspection Approval Date						





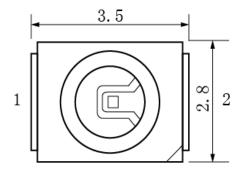
#### Features:

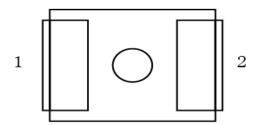
- ■Wide Viewing Angle 120°
- ■Suitable for all SMT assembly and solder process.
- ■High Luminous Intensity and Low Power Dissipation.
- ■Good Reliability and Long Life
- ■Complied With RoHS Directive

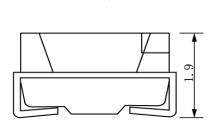


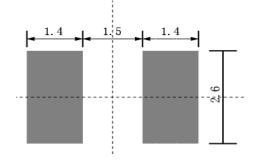
# Applications:

- Optical indicator
- Retrofits(replacement)
- Backlighting in dashboard and switch
- ■Tubular light application
- General use









#### Notes:

- 1 . All dimension units are millimeters.
- 2. All dimension tolerance is  $\pm 0.1$ mm unless otherwise noted.

REV NO: A/2 Page:1 of 9





### Selection Guide

	Chip	Lens Type	Luminous	intensity(mcd	) @ 20mA	Viewing Angle
Part No.	Materials	Lens Type	Min	Тур	Max	2θ1/2
CL-SF681UHY-01	AlGalnP	Water Clear	460		1000	120

#### Note:

- 1.201/2 is the angle from optical centerline where the luminous intensity is 201/2 the optical centerline value.
- 2. The above luminous intensity measurement allowance tolerance  $\pm 10\%$

# Electrical / Optical Characteristics at Ta=25°C

Parameter	Symbol	Min.	Тур.	Max	Units	test conditions
Forward Voltage	VF	1.8		2.4	V	IF=20mA
Reverse Current	IR			10	uA	VR = 5V
Half wave width	Δλ		20		nm	IF=20mA
Dominate Wavelength	λd	588	- 1	592	nm	IF=20mA

#### Note:

- 1. The above forward voltage measurement allowance tolerance  $\pm 0.1 V$ .
- 2. The tolerance of wave length:±1nm.

## Absolute Maximum Ratings at Ta=25°C

Parameter	Symbol	Symbol Rating	
Power Dissipation	Pd	48	mW
DC Forward Current	IF	20	mA
Peak Forward Current [1]	IFP	75	mA
Reverse Voltage	VR	5	V
Electrostatic Discharge (HBM)	ESD	2000	V
Operating Temperature	Topr	-40~+85	°C
Storage Temperature	Tstg	-40~+100	°C

#### Note:

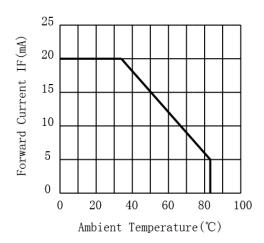
1. 1/10 Dut cycle,0.1ms pulse width.

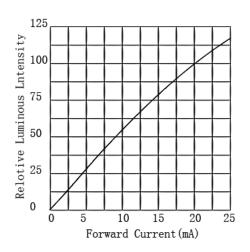
REV NO: A/2 Page :2 of 9

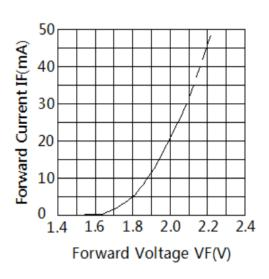


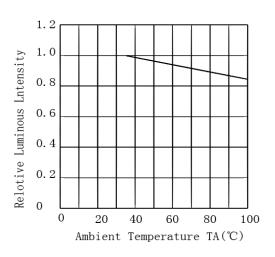


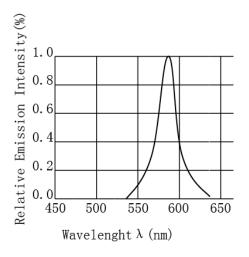
# Typical optical characteristics curves

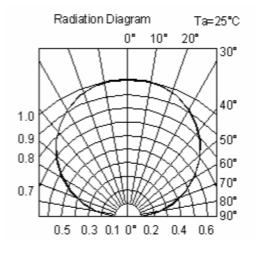












REV NO: A/2 Page:3 of 9





### IV Spec. Table

'						
Luminous Intensity(IV)						
BIN CODE MIN MAX Unit IF						
M	460	600				
N	600	780	mcd 20mA			
О	780	1000				

Tolerance on each Intensity bin is:+/-15%

VF Spec. Table

V. <b>O</b> pec. (abic							
Forward Voltage(VF)							
BIN CODE MIN MAX Unit IF							
VA3	1.8	1.9					
VA4	1.9	2.0					
VB1	2.0	2.1	V	20mA			
VB2	2.1	2.2	ď	ZUIIA			
VB3	2.2	2.3					
VB4	2.3	2.4					

Tolerance on each Forward Voltage bin is:+/-0.1V

Dominant Wavelength(Hue)						
BIN CODE MIN MAX Unit IF						
PC 588 592 nm 20mA						

Tolerance for each Dominate Wavelength bin is:+/- 1nm

REV NO: A/2 Page :4 of 9





# Reliability Test Items And Conditions

Test Items	Ref.Standard	Test conditions	Time	Quantity	Ac/Re
Reflow Soldering	JESD22-B106	Temp.:260°C±5°C Min.5sec.	3 times.	22Pcs.	0/1
Temperature Cycle	JESD22-A104	100°C±5°C 30 min. ↑↓5 min -40°C±5°C 30 min.	100 Cycles	22Pcs.	0/1
High Temperature Storage	JESD22-A103	Temp:100 °C±5 °C	1000Hrs	22Pcs.	0/1
Low Temperature Storage	JESD22-A119	Temp:-40°C±5°C	1000Hrs	22Pcs.	0/1
Life Test	JESD22-A108	Ta=25°C±5°C IF=20mA	1000Hrs	22Pcs.	0/1
High temperature and high humidity storage experiment	JESD22-A101	85°C±5°C/ 85%RH	1000Hrs	22Pcs.	0/1

# Criteria For Judging Damage

Test Items	Symbol	Test conditions	Criteria For Judgement	
			Min.	Max.
Forward Voltage	VF	IF=20mA		U.S.L*)x1.1
Reverse Current	IR	VR = 5V		U.S.L*)x2.0
Luminous intensity	IV	IF=20mA	L.S.L*)x0.7	

U.S.L: Upper standard level

L.S.L: Lower standard level

The technical information shown in the data sheets are limited to the typical characteristics and circuit examples of the referenced products. It does not constitute the warranting of industrial property nor the granting of any license.

REV NO: A/2 Page :5 of 9

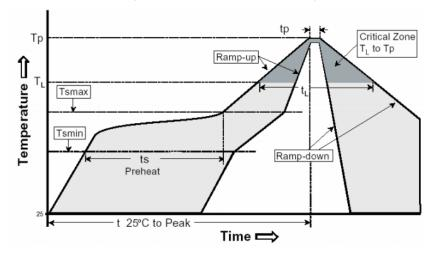




### **SMT Reflow Soldering Instructions**

- 1. The number of reflow soldering shall not exceed two times,and the time from the second processing to the first completion shall not exceed 24H
- 2. When soldering, do not put stress on the LEDs during heating.
- 3.Reflow temperature distribution (Acc.to J-STD-020D)

Profile Feature	Sn-Pb Eutec	tic Assembly	Pb-Free Assembly		
Frome reature	Large Body	Small Body	Large Body	<b>Small Body</b>	
Average ramp-up rate (TL to Tp)	3°C/second max.		3°C/second max.		
Preheat -Temperature Min(TSmin) -Temperature Max(TSmax) -Time(min to max)(ts)	100°C 150°C 200°C 60-120 seconds 60-180 seco		${\mathbb C}$		
Tsmax to TL -Ramp-up Rate			3°C/second max.		
Time maintained above: -Temperature(TL) -Time(tL)	183 60-150	_	217°C 60-150 seconds		
Peak Temperature(Tp)	225+0/-5°C	240+0/-5℃	245+0/-5℃	260+0/-5℃	
Time within 5°C of actual Peak Temperature(tp)	10-30 seconds	10-30 seconds	10-30 seconds	20-40 seconds	
Ramp-down Rate	6°C/second max.		6°C/second max.		
Time 25℃ to Peak Temperatur	6 minutes max.		8 minutes max.		

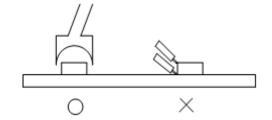


#### Soldering iron

- 1. When hand soldering, the temperature of the iron must less than 350  $^{\circ}\mathrm{C}$  for 3 seconds
- 2. The hand solder should be done only one times

#### Repairing

Repair should not be done after the LEDs have been soldered. When repairing is unavoidable, a double-head soldering iron should be used(as below figure). It should be confirmed in advance whether the characteristics of LEDs will or will not be damaged by repairing.



REV NO: A/2 Page :6 of 9





#### Storage

This product uses sealing anti-moisture antistatic packaging, and with desiccant, humidity card.

Before packaging is opened:

- 1. Storage environment: the ambient temperature should be kept between 5°C and 30°C, and the relative humidity should be kept within 60% RH. When the storage time of the product exceeds 3 months, it must be dehumidified before use. The dehumidification condition is: 65°C/24H.
- 2. Please check that the package is leaking before opening. If it has leaked, please re-bake and use it or return to the plant to dehumidify.

After opening the package:

- 1. After opening the package, check whether the humidity card has a discoloration phenomenon. For example, 20 % of the humidity card indicates discoloration. Please remove the material from the bag and use it after dehumidifying 24H at 65 °C.
- 2. Environmental conditions: The ambient temperature should be kept between  $\leq$  30 ° C and relative humidity The lower 60 % RH should be maintained.
- 3、if the material is not produced after exposure in the workshop for more than 24 hours, the product must be put back in the oven, dehumidified with 65 °C 24H, and then can be used again. If the material is not produced after 48 hours of exposure in the workshop, return the material to the SMD plant for high temperature dehumidification.
- 4. When the material is dehumidified, please do not open the oven in the middle, so that the oven temperature will not drop to the dehumidification effect.

Please refer to the following operating methods when the material needs to be dehumidified



Correct way: material desiccant need to remove the bag, use the way of hanging baked





Wrong way: the material is dehumidified without removing the bag, in a stacking manner

REV NO: A/2 Page :7 of 9





#### **ESD**

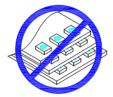
Static Electrisity will damage the LED.

The following steps can reduce the likelihood of ESD causing product damage

- 1.All productive machinery and test instruments must be electrically grounded.
- 2.Use a condustive wrist band or anti-electostatic glove when handling these LEDs.
- 3. Manintain a humidity level of 50% RHor higher in production areas.
- 4.Use anti-static packaging for transport and storage.

# **Handling Precautions**

1.Do not stack the assembled PCB together. This may scratch the surface of the product or damage the circuit.



2.Not available in the situation of acidity for PH.



3. Electrostatic sensitive device

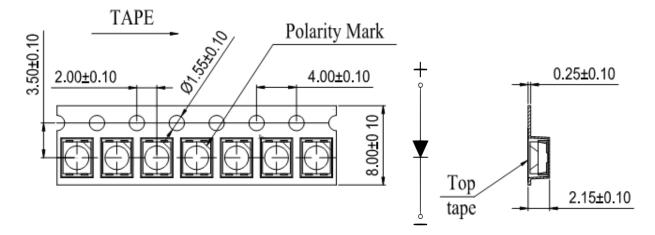


REV NO: A/2 Page:8 of 9

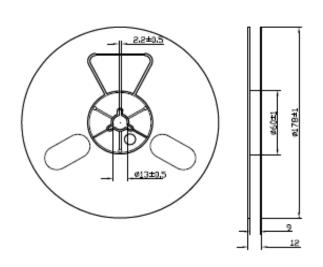


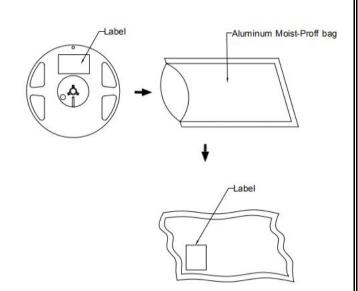


### Carrier tape: 2000PCS/reel



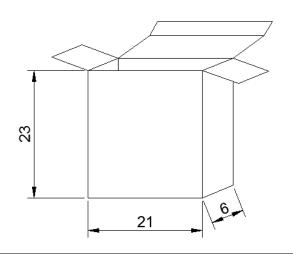
# **Moisture Resistant Packaging**



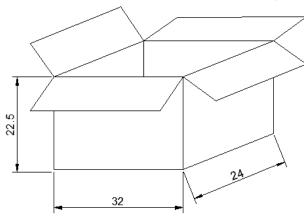


# Cardboard Box

Maximum packing quantity (5 packs of material)



Maximum packing quantity (27 bags of material or 5 small boxes)



REV NO: A/2 Page:9 of 9