



Data Sheet

Customer:	
Part No:	CL-BIT1005UHY-02
Sample No:	
Description:	
Item No:	

Customer					
Check	Check Inspection		Date		





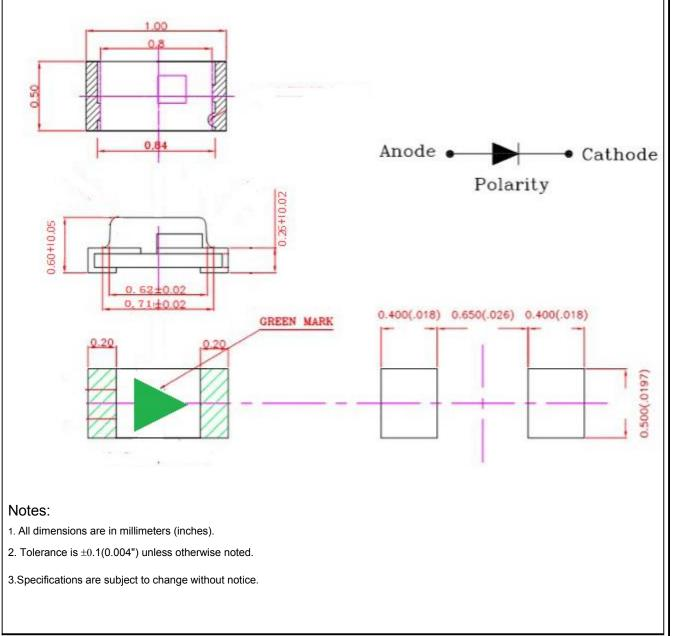
Features

_1.00mmX0.50mm SMT LED, 0.60mm THICKNESS. _LOW POWER CONSUMPTION. _WIDE VIEWING ANGLE. _IDEAL FOR BACKLIGHT AND INDICATOR. _VARIOUS COLORS AND LENS TYPES AVAILABLE. _PACKAGE: 3000PCS / REEL. RoHS COMPLIANT.

Description

The Yellow source color devices are made with Gallium Arsenide Phosphide on Gallium Phosphide Yellow Light

Package Dimensions







Selection Guide

			lv (mcd) @ 20mA		Viewing
Part No.	Dice	Lens Type			Angle
			Min.	Тур.	2 θ 1/2
CL-BIT1005UHY-02	YELLOW	WATER CLEAR	70	200	120
	(GaAsP/GaP)				

Note:

1. 01/2 is the angle from optical centerline where the luminous intensity is 1/2 the optical centerline value.

Electrical / Optical Characteristics at TA=25°C

Symbol	Parameter	Device	Min	Max.	Units	Test Conditions
λpeak	Peak Wavelength	Yellow	586	594	nm	IF=20mA
λD	Dominant Wavelength	Yellow			nm	IF=20mA
Δλ1/2	Spectral Line Half-width	Yellow			nm	IF=20mA
С	Capacitance	Yellow	20		pF	VF=0V;f=1MHz
VF	Forward Voltage	Yellow	1.8	2.3	v	IF=20mA
IR	Reverse Curren	Yellow		2	uA	VR = 7V

Remarks:

If special sorting is required (e.g. binning based on forward voltage, luminous intensity, or wavelength), the typical

accuracy of the sorting process is as follows:

1. Wavelength: +/-1nm

2. Luminous Intensity: +/-15%

3. Forward Voltage: +/-0.1V

Note: Accuracy may depend on the sorting parameters

Absolute Maximum Ratings at TA=25°C

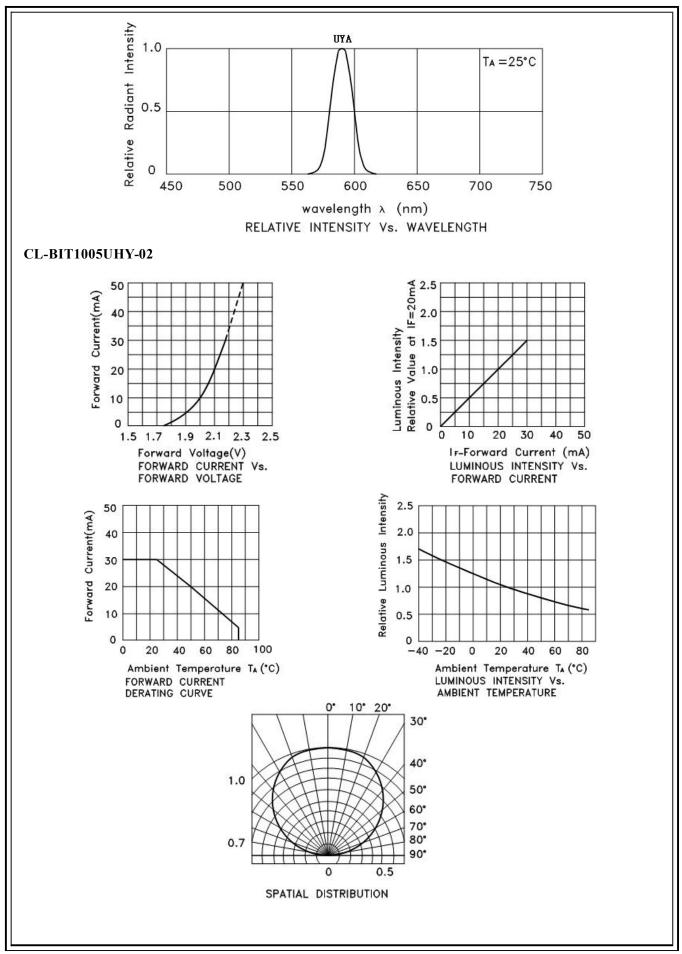
Parameter	YELLOW	Units
Power dissipation	75	mW
DC Forward Current	30	mA
Peak Forward Current [1]	80	mA
Reverse Voltage	5	V
Operating/Storage Temperature	-40°C To +85°C	

Note:

1. 1/10 Duty Cycle, 0.1ms Pulse Width.











RELIABILITY

(1) TestItemsandResults

NO.	Test Item	Reference Standard	Test Conditions	(Hours/ Cycles)	Sample	Number of Damaged
1	Temperature Cycle	JEITA ED-4701	-40 °C - 25 °C - 100 °C - 25 °C 30min 5min 30min 5min	100 Cycl es	20	0/50
2	Thermal shock	MIL-STD-202G	-40℃~100℃ 15min 15min	500 Cycl es	20	0/50
3	High Temperature Storage	JEITA ED-4701 200 201	Ta=100℃	1000 Hours	20	0/50
4	Low Temperature Storage	JEITA ED-4701 200 201	Ta=−40°C	1000 Hours	20	0/50
5	Room Temperature Life Test		Ta=25±5℃ IF=20mA	1000 Hours	20	0/50
6	High Temperature High Humidity Life Test		Ta=60℃ RH=85% IF=20mA	1000 Hours	20	0/50
7	Sol derability (Reflow Sol dering)	JEITA ED-4701 300 303	Tsol=235°C \pm 5°C,5sec (Using Flux, Lead Solder)	1 time, 5sec	10	0/10
8	Resistance to Soldering Heat (Reflow Soldering)	JEITA ED-4701 300 301	Tsol=250℃,10 sec Pre Treatment: 35 ℃ 95% RH96 Hrs	2 time, 10sec	10	0/10

The above test items such as differences or special customer specific requirements according to the actual situation in accordance with the requirements of customers to try the requirements with the customer, the customer is not required by our test standard test. Different products using different current test





Cautions

(1) Soldering Conditions

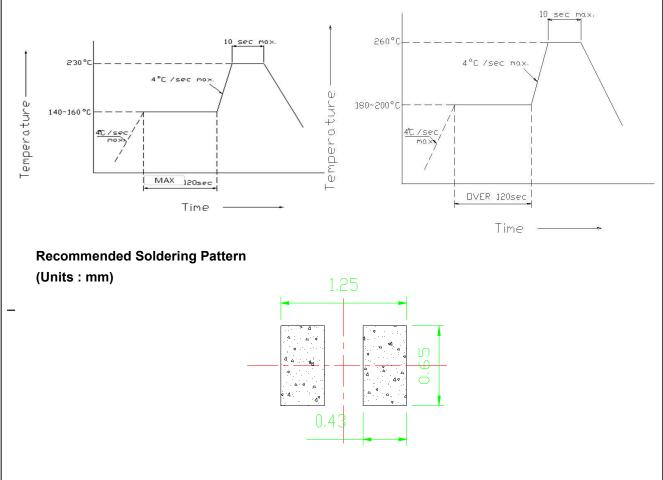
Number of reflow process shall be less than 2 times and cooling process to normal temperature is required between first and Second soldering process.

(Recommended soldering conditions)

	Reflow Solde	Manual Soldering			
Pre-heat	Lead Solder	Lead-free Solder	Temperature Soldering	350° C Max. 3 sec. Max.	
Pre-heat time Peak temperature Soldering time Condition	140 ~ 160° C 120 sec. Max. 230° C Max. 10 sec. Max.	180 ~ 200° C 120 sec. Max. 240° C Max. 10 sec. Max.	time	(one time only)	

(Lead Solder)

(Lead-Free Solder)







(2)Static Electricity

It is recommended that a wrist band or an anti-electrostatic glove be used when handling the LEDs.

All devices, equipment and machinery must be properly grounded.

Damaged LEDs will show some unusual characteristics such as the forward voltage becomes lower, or the LEDs do not light at the low current. Criteria : (VF > 2.0V at IF=0.5mA)

- (3) Moisture Proof Package
- It is recommended that moisture proof package be used .

(4)Cautions:

4.1.Please check if there is air leak before opening the package, if so, please return the goods back to take drying process for later using.

4.2 Products can be used within 15days after packaging, after that, they must be:

4.2.1Soldered within 24 hrs

4.2.2 Used in the condition: 30°C within and 60%RH below

4.2.3 Stored in 30%RH for moisture below.

4.3.Products cannot be used for and over 15days after being packaged unless opening the package and take drying our process in 85℃/6H.

4.4Products not be used for or over 60days after being packaged please return back to take drying out and packaging process for forward using.

4.5.Products not be used after opening the package need to be dried out for 85°C/6H





PACKAGING

The LEDs are packed in cardboard boxes after taping.

